Pull T4 SPEED



HIGH SPEED OPERATION! 230V Premium Sliding Gate Operators

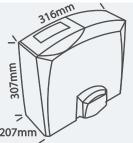








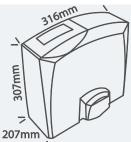
















Suitable to residential, condominium and commercial



Machine cut, steel gears in an oil



Illuminated LC-Display, visible through cover



Built in Encoder, eliminating need for limit switches



Automatic Reversal System; gate will reverse upon obstruction



Standard soft start/stop offering smooth operation




Easy to operate manual release via a standard key



Power saving mode offers energy efficiency







	Motor Power	Max Gate Leaf	Duty Cycle	Pinion	Pinion Height	Pinion Height (inc Base Plate)	Part Number
Pull T4 - Z16	230V	600 Kg @ 292mm/sec	60%	Z16	99mm	105mm	1555-0020
Pull T4 - Z20		500 Kg @ 366mm/Sec		Z20	107mm	113mm	1556-0034
Pull T4 - Z24		400 Kg @400mm/Sec		Z24	115mm	121mm	1555-0035
Pull T15 - BELT DRIVE		500 Kg @ 366mm/Sec		Z20	107mm	113mm	1556-0043

All kits include Pull T4 Operator & Height Adjustable Base Plate

POPULAR ACCESSORIES



Tousek Radio Gear Plug-in Receiver & 2x 2 button transmitters

#1018-0133



Motorised Emergency Release Electric emergency release battery powered

#1018-0125



Pull T Din-Rail Mount 75mm Long DIN Rail and angle mount

#1012-0006



Tousek Radio Status Module TOUSEK plug-n-play gate status display module

sales@global-access.com.au

#1018-0101

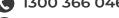


Light Module Tousek Courtyard Lamp Module for Pull T, 230v 100W · Plugin #1018-0102

Din Rail Power Supply 15W 24V 0.6A DIN Rail Power Supply #5151-0010



(1300 366 046)



For more information, visit our website!

